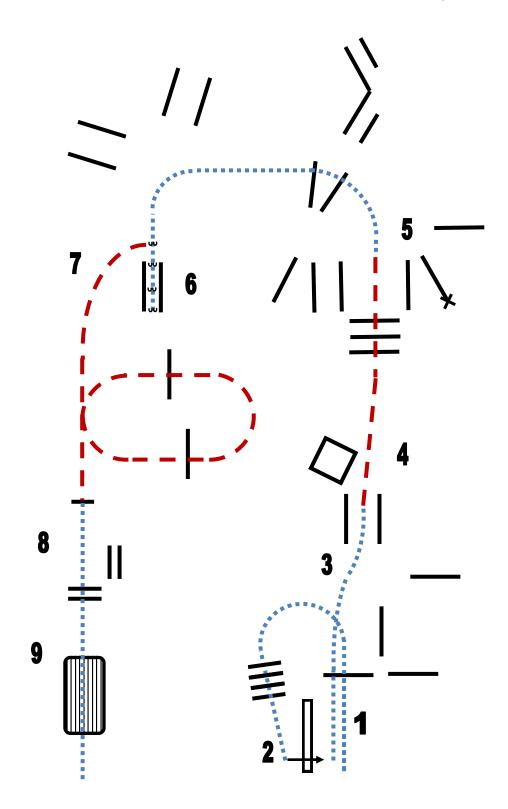
Bewerb 76

Trail in hand 2 year old

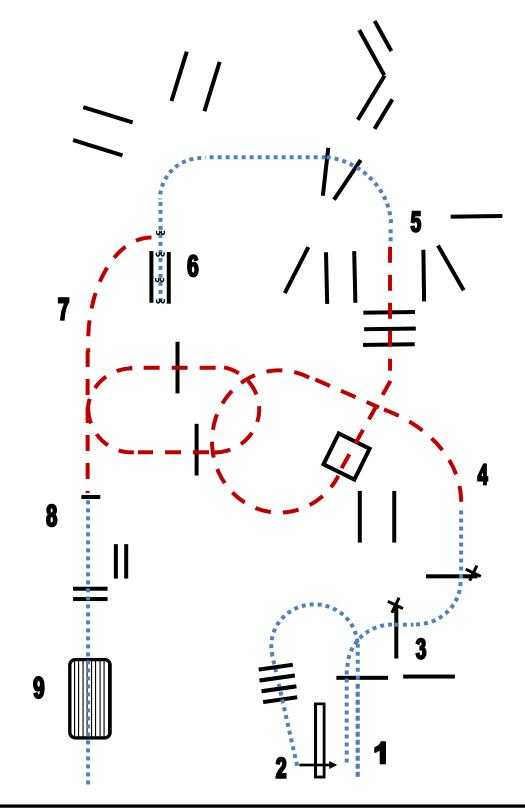


- 1. walk over poles to gate
- 2. open gate left hand
- 3. walk over
- 4. jog over
- 5. walk over and into chute

- 6. back up
- 7. jog over
- 8. stop, hesitate, walk over
- 9. walk over bridge

Bewerb 77

Trail in hand 3 year old

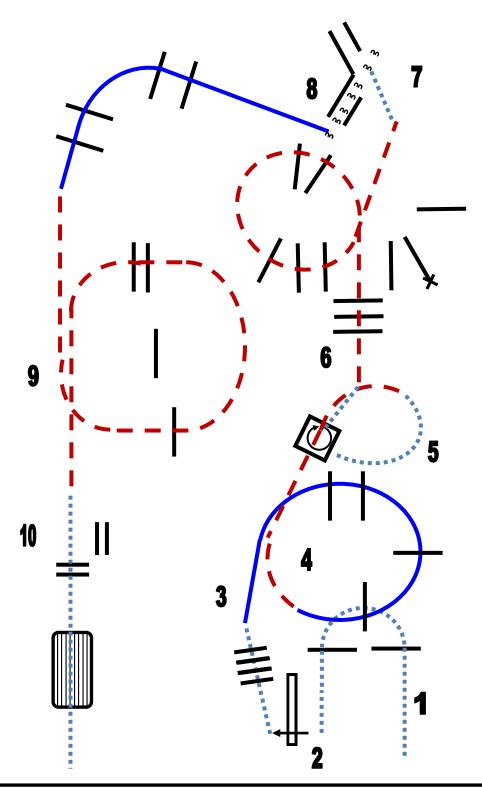


- 1. walk over poles to gate
- 2. open gate left hand
- 3. walk over
- 4. jog over
- 5. walk over and into chute

- 6. back up
- 7. jog over
- 8. stop, hesitate, walk over
- 9. walk over bridge

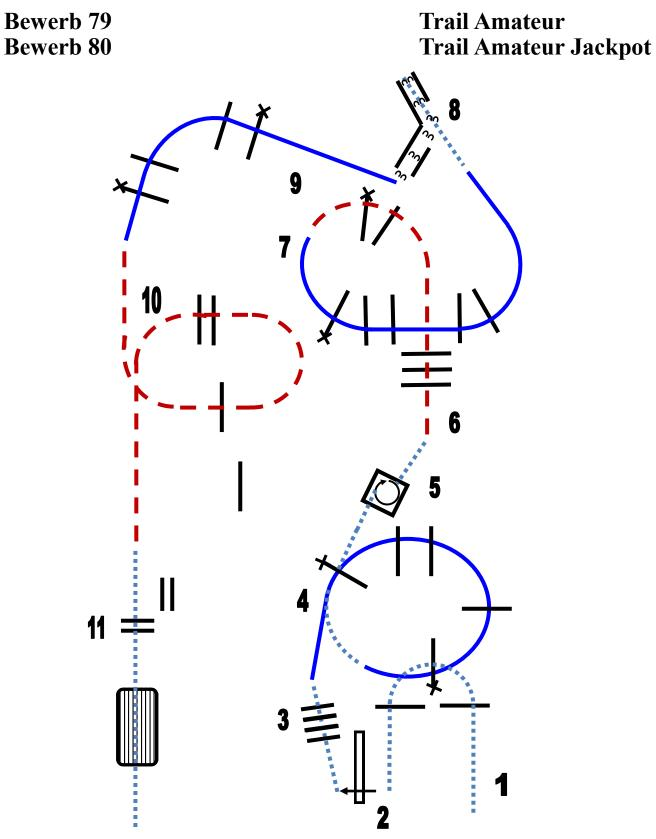
Bewerb 78

Trail Open Level 1



- 1. walk over poles to gate gate
- 2. open gate right hand, walk over
- 3. lope over right lead
- 4. jog over
- 5. walk into box, turn 1 1/4 right

- 6. walk out, jog over
- 7. walk, back up
- 8. lope over left lead
- 9. jog over
- 10. walk over poles and bridge

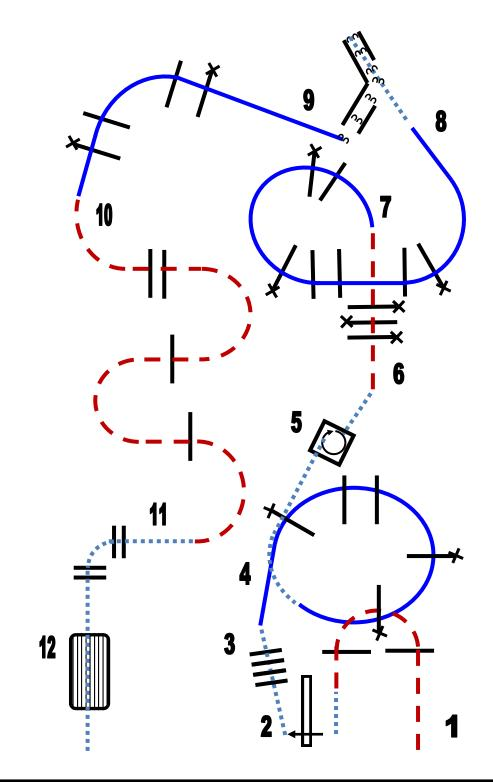


- 1. walk over poles to gate
- 2. open gate right hand
- 3. walk over
- 4. lope over right lead
- 5. walk over into box, turn 1x right
- 6. walk out, jog over

- 7. lope over left lead
- 8. walk into, back up
- 9. lope over left lead
- 10. jog over
- 11. walk over poles and bridge

Bewerb 81

Senior Trail Open

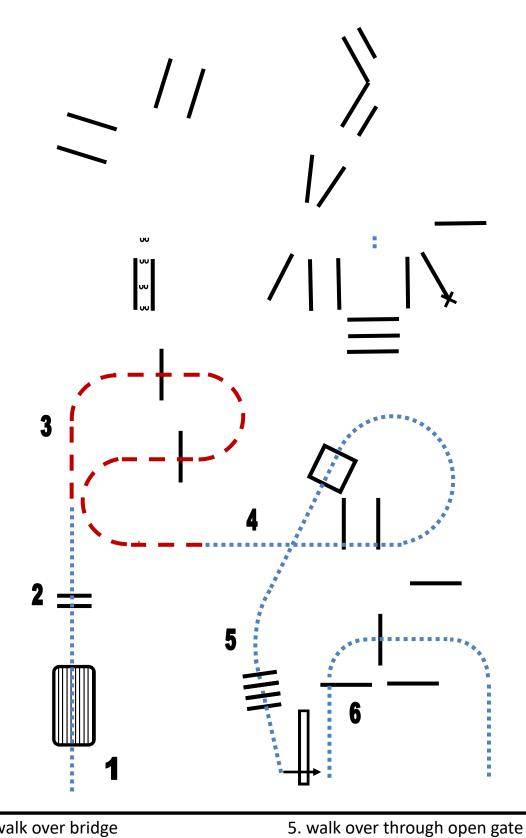


- 1. jog over poles, walk to gate
- 2. open gate w. elev. pole right hand
- 3. walk over
- 4. lope over right lead
- 5. walk over into box, turn 2x right
- 6. walk out, jog over

- 7. lope over left lead
- 8. walk into, back up
- 9. lope over left lead
- 10. jog over
- 11. walk over
- 12. walk over bridge—smile

Bewerb 82

Kids Führzügel Trail

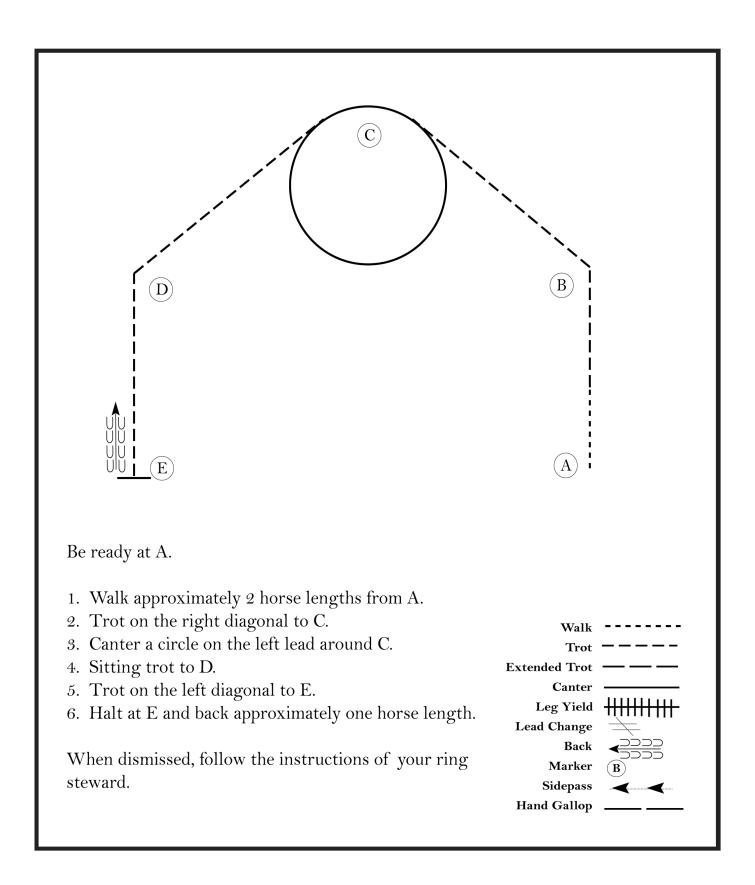


6. walk over

- 1. walk over bridge
- 2. walk over
- 3. jog over
- 4. walk over

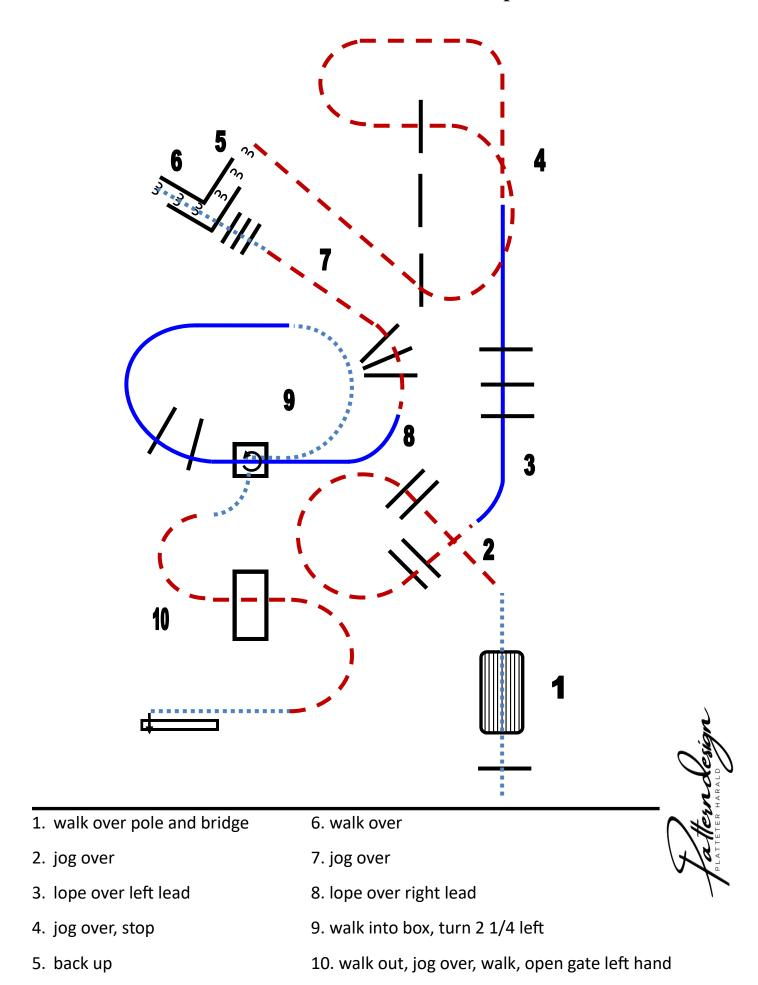
Bewerb 93

Hunt Seat Eq. Novice Amateur



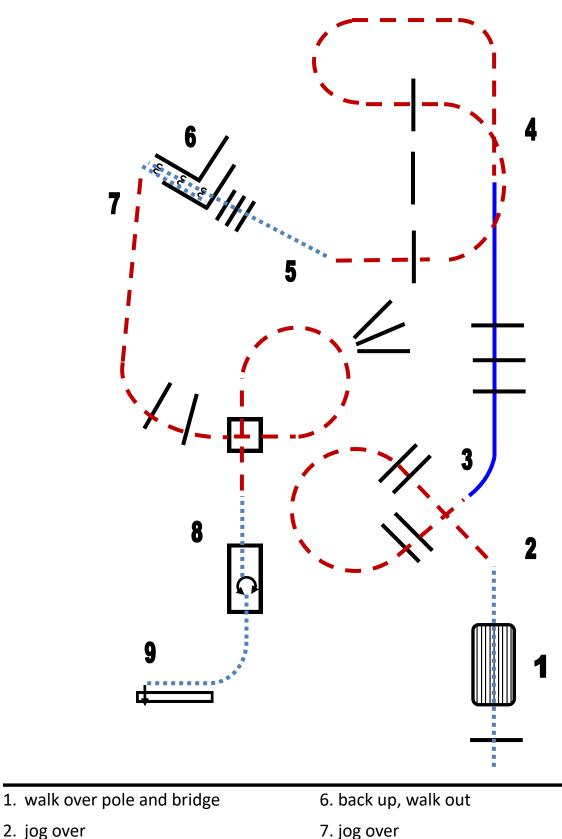
Bewerb 104

Trail Junior Open



Bewerb 105

Futurity Trail 3 year old

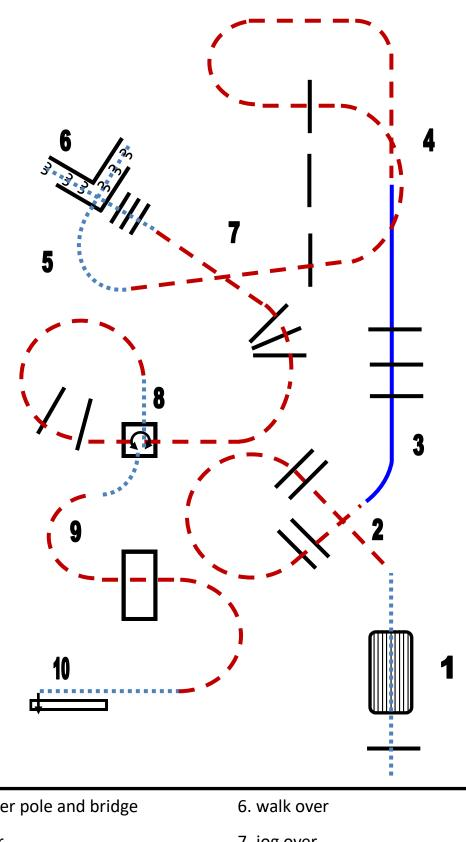


- 2. jog over
- 3. lope over left lead
- 4. jog over
- 5. walk over, into chute

- 8. walk into box, turn 1x either way
- 9. walk to gate, open gate left hand

Bewerb 106

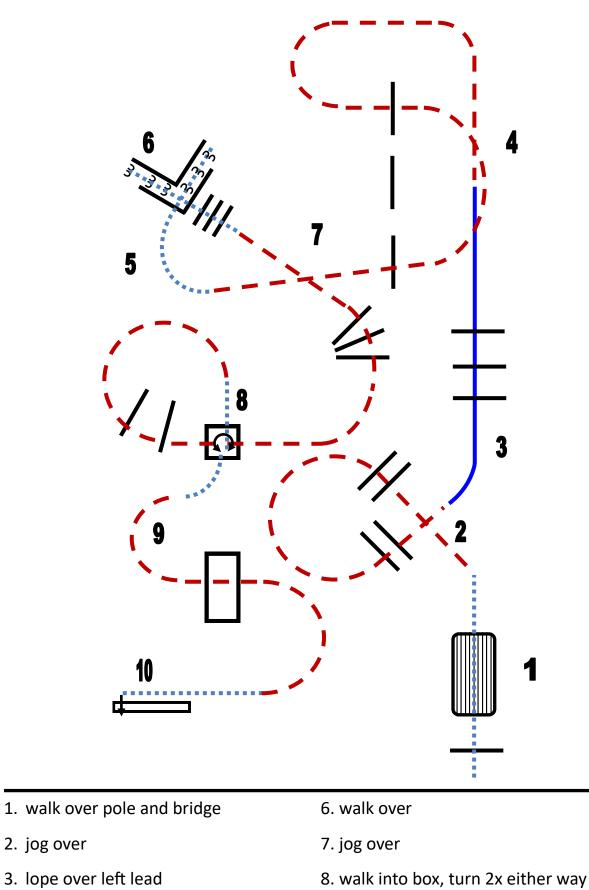
Trail Youth



- 1. walk over pole and bridge
- 2. jog over
- 3. lope over left lead
- 4. jog over
- 5. walk over into chute, back up
- 7. jog over
- 8. walk into box, turn 2x either way
- 9. walk out, jog over
- 10. walk, open gate left hand

Bewerb 107

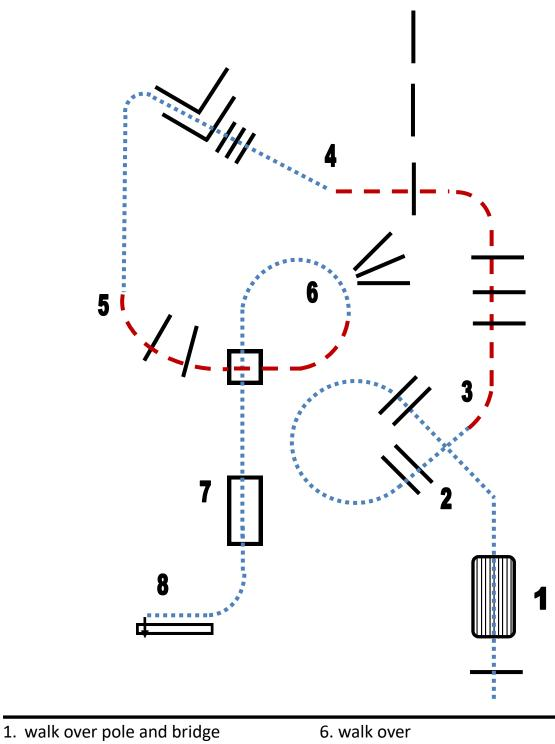
Futurity Trail 4 year old



- 3. lope over left lead
- 4. jog over
- 5. walk over into chute, back up
- 9. walk out, jog over
- 10. walk, open gate left hand

Bewerb 108

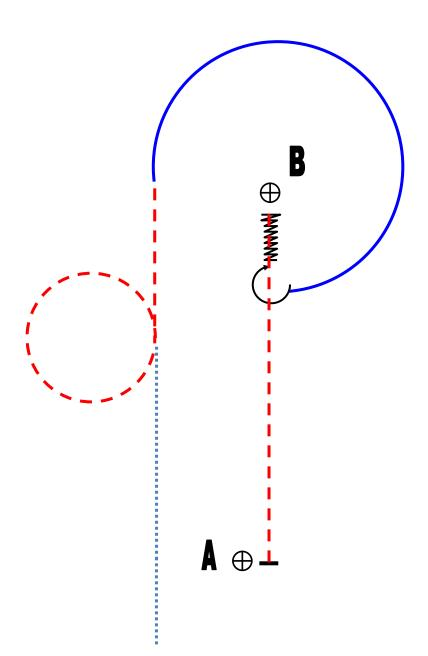
Kids Führzügel Trail



- 2. walk over
- 3. jog over
- 4. walk over, into chute
- 5. jog over

- 7. walk over
- 8. walk through open gate

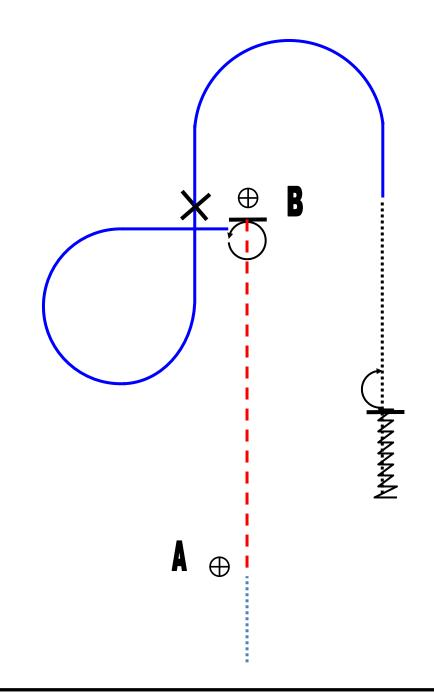
Bewerb 109 Western Horsemanship Youth



walk to
A) walk straight ahead B jog to A, stop
1/2 way between A/B jog left circle
jog to
B) lope 3/4 circle right lead stop turn 3/4 right, back

Bewerb 110

Western Horsemanship Amateur



walk to

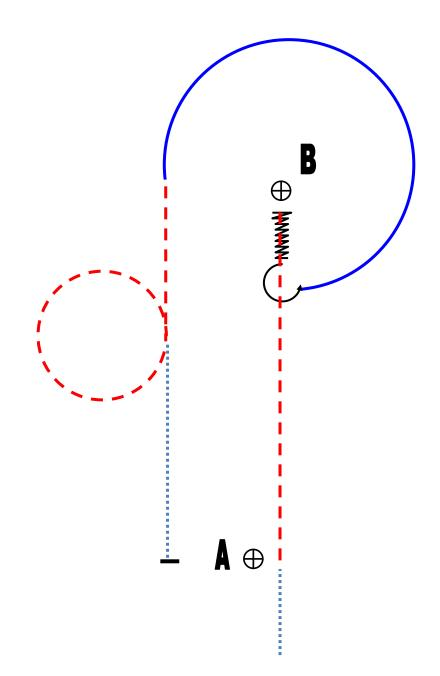
- A) jog to
- B) stop

turn 1 1/4 left lope left lead X change lead (simple or flying) right lope B)

walk, stop, turn 1/2 right, back up at least 6 steps

Bewerb 111

Western Horsemanship Novice Amateur



walk to

- A) jog to
- B) stop
 back up at least 3 m
 turn 3/4 left
 lope 3/4 circle left lead

B jog to A

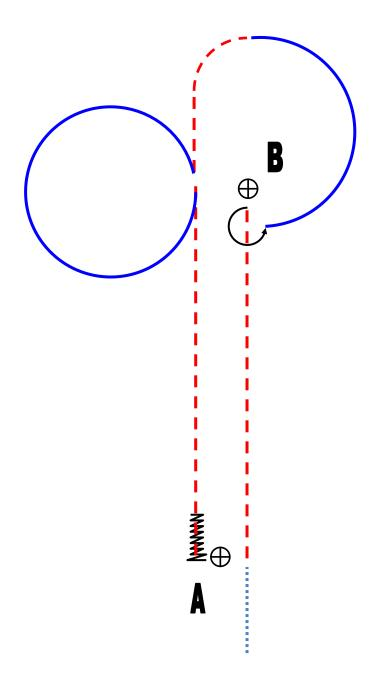
А

1/2 way A, jog right circle walk stop



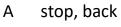
Bewerb 112

Western Horsemanship Select Amateur



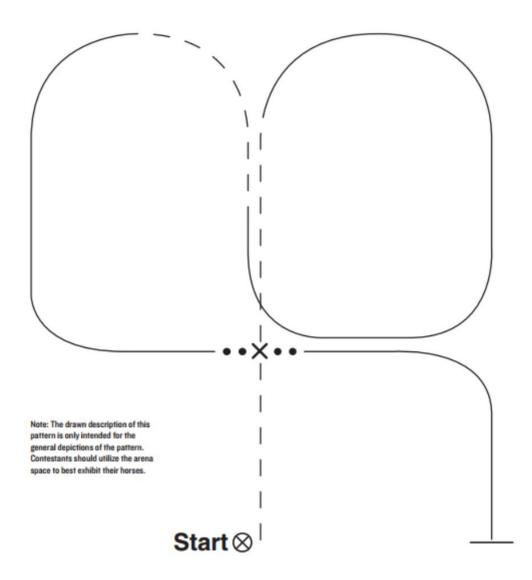
walk to

- A) jog to
- B) stop
 - turn 3/4 left lope half circle left lead jog
- B lope circle right lead
 - jog stop bog



Bewerb 114

Hunt Seat Eq. Amateur

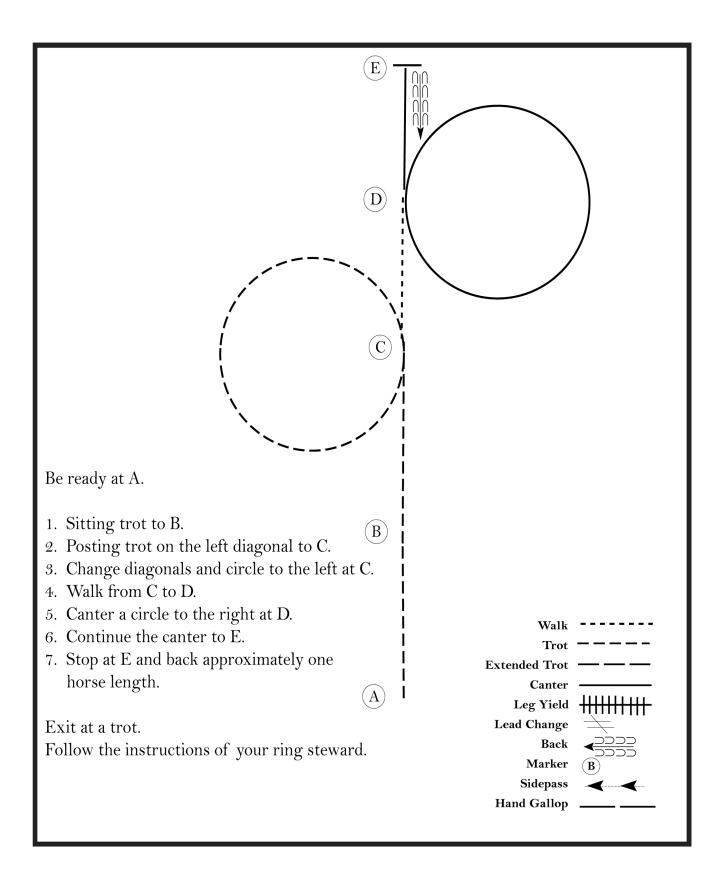


- 1. Sitting trot ½ of line
- 2. Posting trot left diagonal, ½ of line
- 3. Canter on right lead
- 4. Trot, right diagonal
- 5. Canter, left lead

- 6. Change leads through a walk
- 7. Canter, right lead
- 8. Halt
- 9. Exit at a walk or trot

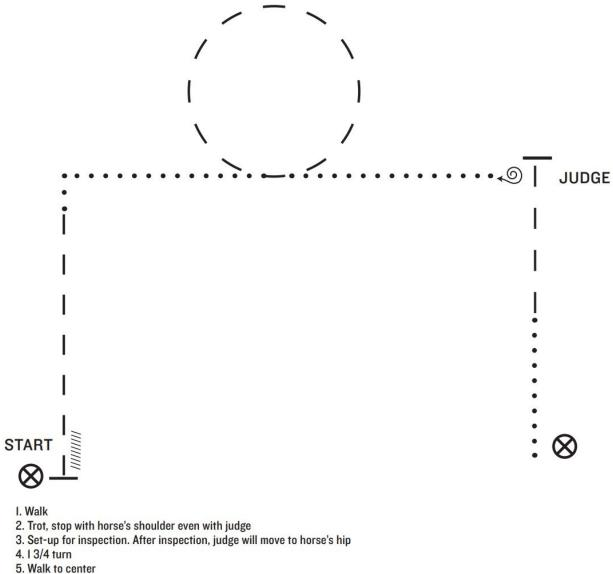
Bewerb 115

Hunt Seat Eq. Youth



Bewerb 129

Showmanship at halter Select

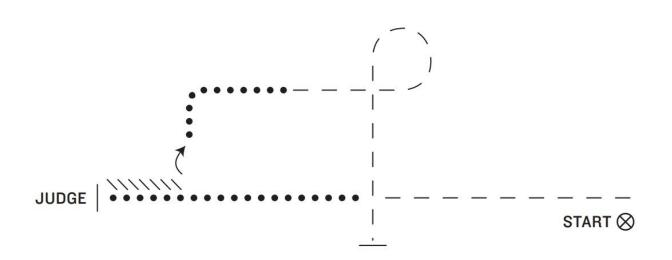


- 5. Walk to cent
- 6. Trot circle
- 7. Walk corner
- 8. Trot to end, stop
- 9. Back 2 horse lengths, hesitate
- IO. Exit at walk or trot

NOTE: The drawn description of this pattern is only intended for the general depiction of the pattern. Contestants should utilize the arena space to best exhibit their horses.

Bewerb 130

Showmanship at Halter Youth



I. Trot half way, walk half way

2. Stop and set-up for full inspection

3. After inspection, back 2 horse lengths, execute I/4 turn

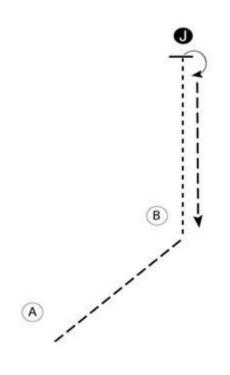
4. Walk. Trot a left circle and across initial line

5. Stop and set-up for brief inspection

6. Exit at a walk or trot

Bewerb 131

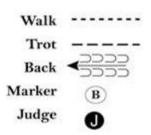
Showmanship at Halter Nov. Amateur



Be ready at A.

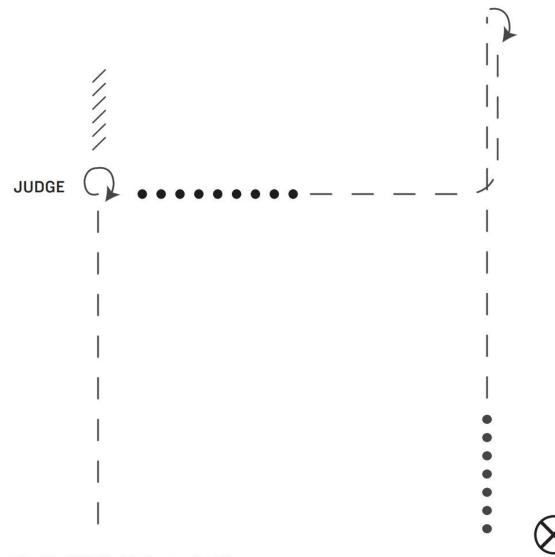
- 1. Trot from A to B.
- 2. Walk from B to Judge.
- 3. Stop and set up for inspection.
- 4. When dismissed, perform a 180 degree turn.
- 5. Trot straight away from judge.

Follow the instructions of your ring steward.



Bewerb 132

Showmanship at Halter Amateur



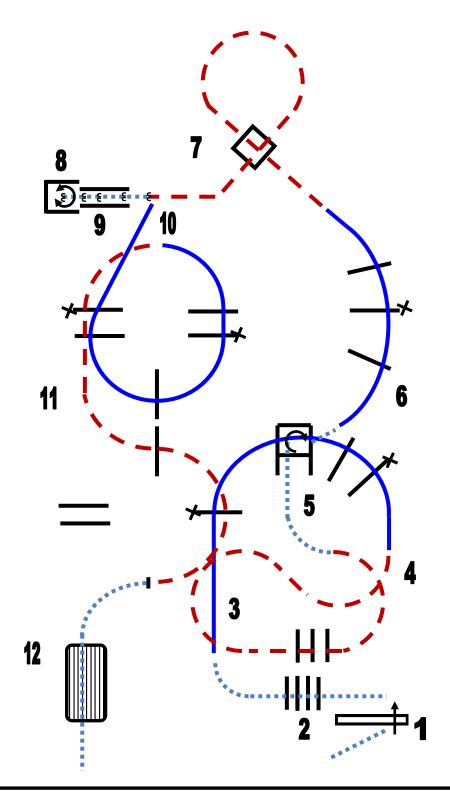
I. Be ready at cone. Walk I/3 of the distance of your line.

- 2. Trot to the end of your line
- 3. Stop and execute I/2 turns
- 4. Trot down line and turn toward the judge. After making the corner, trot 1/2 way to the judge
- 5. Walk to the judge and set up
- 6. Inspection
- 7. After inspection, execute a 3/4 turn
- 8. Back approximately 2 horse lengths and exit at the trot

Note: The drawn description of this pattern is only intended for the general depiction of the pattern. Contestants should utilize the arena space to best exhibit their horses.

Bewerb 134

Maturity Trail Open

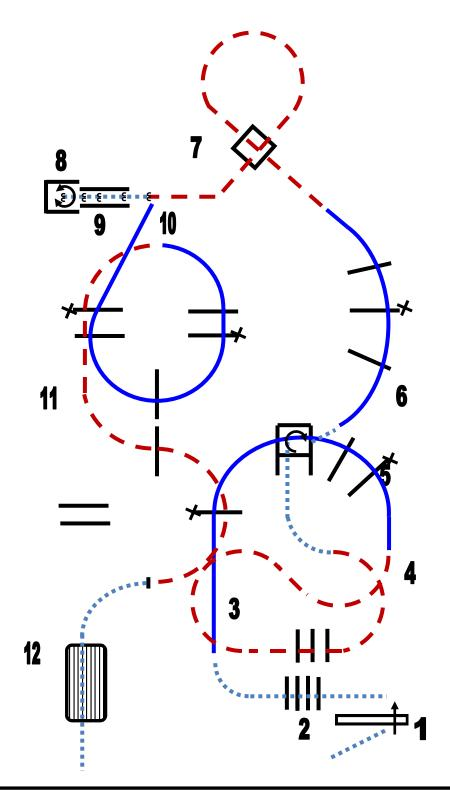


- 1. walk to gate, open gate left hand
- 2. walk over
- 3. lope over right lead
- 4. jog over
- 5. walk into box, turn 1 1/4 right
- 6. walk out, lope over left lead

- 7. jog over
- 8. walk into, turn 2x either way
- 9. back up
- 10. lope over left lead
- 11. jog over
- 12. stop, hestate, walk over bridge

Bewerb 134

Maturity Trail Open

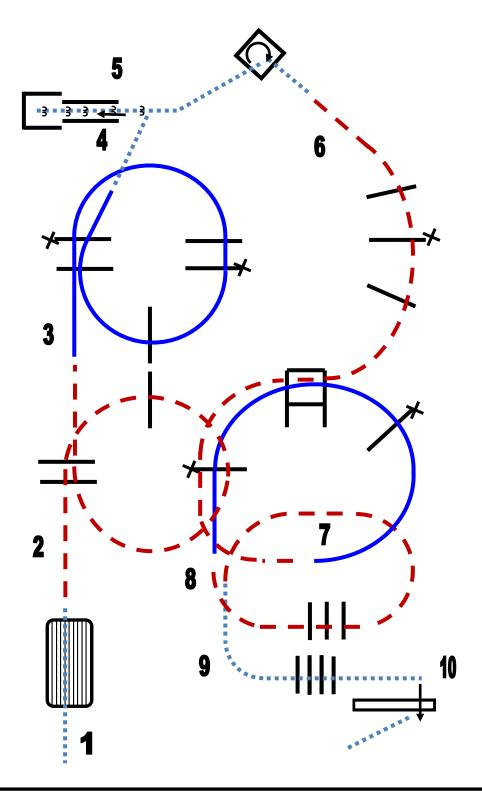


- 1. walk to gate, opengate left hand
- 2. walk over
- 3. lope over right hand
- 4. jog over
- 5. walk into box, turn 1 1/4 right
- 6. walk out, lope over left lead

- 7. jog over
- 8. walk into, turn2x either way
- 9. back up
- 10. lope over left lead
- 11. jog over
- 12. stop, walk over bridge

Bewerb 135

Trail Select Amateur

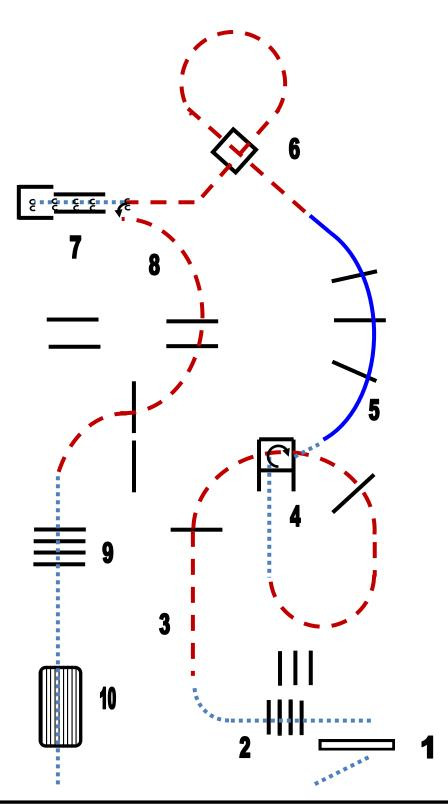


- 1. walk over bridge
- 2. jog over
- 3. lope over right lead
- 4. walk and back up
- 5. walk out and into box, turn 1 1/4 right
- 6. walk out, jog over

- 7. lope over left lead
- 8. jog over
- 9. walk over
- 10. open gate right hand

Bewerb 136

Trail Novice Amateur



- 1. walk to gate, open gate left hand
- 2. walk over
- 3. jog over
- 4. walk into box, turn 1 1/4 right
- 5. walk out, lope over left lead

- 6. jog over
- 7. walk into, back up
- 8. turn left, jog over
- 9. walk over
- 10. walk over bridge

